

COMPROFILE



The Sgaria

In addition to the best products, we work objectively and efficiently, with integrity and a sense of urgency to generate the best services.

Check out some of the pillars of our company:

Customer Focus: Our customers are the reason for our existence. We are committed to meeting your demands on site and time required;

Safety: We are strict in meeting our standards, valuing the safety of our customers and contributors;

Quality Results: We seek to maximize results by valuing quality in every detail of our operation;

Teamwork: Together we achieve our goals, acting in a shared way will more easily achieve achievements and good results, sharing achievements and results.

Certificates

By bringing together technical force with design and experience, Sgaria has all the documentation necessary to deliver a certified quality product.







Sgaria Hong Kong

Address:

10 / F, Pilkem Commercial Center, 8 Pilkem Street, Jordan, Kowloon, Hong Kong VAT CODE: 2288999

Sgaria EUA

Address:

175 SW 7th Street - Unit#1515 Miami - FL 33130 Phone: +1 786 773 4767 VAT CODE: 83-1661307

Sgaria China

Address:

Business Center in Mirae Asset Tower, 166 LujiAzui Ring Road 20Floor Phone: +852 (3) 6789958 VAT CODE: 91310115MA1K4CN75C

Sgaria Brasil

Address:

VITÓRIA-ES e-mail: comercial,ind@sgaria,com Telefone: +55 27 2142-5884 CNPJ: 28 446,398 /0001-03













卧式安装



GDM

高效双端面静环补偿性密封系列

化工泵专用的密封解决方案

The Standard Stationary Double Seal Solution for Chemical Pumps

产品特色Key Features

- 静环补偿密封端面技术
- · 双平衡式整装环设计
- 整合的双向导流设计, 独特的泵效环设计, 隔离液循环效果显著
- · 更高的温度极限,最高耐温220摄氏度,无镶装工艺的环面脱落和端面位移
- · 更高的压力极限:最高压力可达 25 bar
- · 接液部件可以采用特殊材质如双相钢 /904L/哈氏合金/钛材/锆材
- 可用于API 52/53A/53B/54号冲洗方案
- · Stationary face compensation technology.
- · Double balanced solid face design.
- · Intergrated and Bi-directional diversion, unique pump ring design, excellet barrier fluid circulation.
- · High Speed limits, up to 220 degree. No seal face drop or displacement.
- · Higher pressure limits, up to 25 bar.
- Wet Part in Duplex steel, 904L, Alloy 276, Ti2, Zr-702 available.
- Suitable for API Plan 52/53A/53B/54.

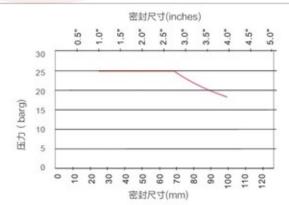
运行参数Operating Conditions

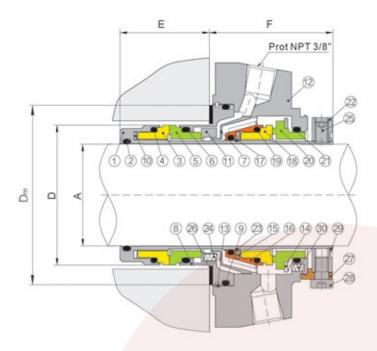
温度/Temperature	-20° C to +220° C [-68° F to +428° F]			
压力/Pressure	0~25 Bar			
线速度/On-wire speed	Up to 25 m/s			
适用介质/Sealing product	各种酸性,碱性,低度浆液,水油等介质 Acid,alkaline, low percentage of pulp, water, oil and other similar media.			

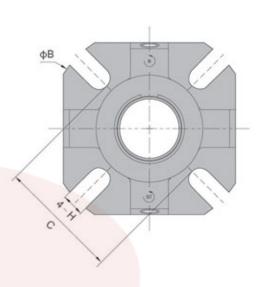
材质Material Arrangement

密封环/Seal faces	SSIC/CARBON/TC		
橡胶/Rubber	EPR/Viton®/Aflas®/Kalrez®		
弹簧/Springs	ALLOY 276		
金属部件/Metal	316SS/DUPLEX/ALLOY 276/904L/TI2, ZR-702		

压力图Pressure Chart







GDM-各部件信息

NO	描述/Decription	材质/Material	NO	描述/Decription	材质/Material
1	轴套/Shaft Sleeve	316SS不锈钢/Stainless Steel	16	泵效环/Pump Ring	316SS不锈钢/Stainless Steel
2	O型圈/O-Ring	EPR/Viton®/Aflas®/Kalrez®	17	O型圈/O-Ring	EPR/Viton/Aflas/Kalrez
3	一级动环/Inboard Rotary Face	SSIC/TC	18	二级动环/Outboard Rotary Face	SSIC/TC
4	O型圈/O-Ring	EPR/Viton®/Aflas®/Kalrez®	19	O型题/O-Ring	EPR/Viton®/Aflas®/Kalrez®
5	一级静环/Inboard Stationary Face	Carbon/SSIC/TC	20	二级静环/Outboard Stationary Face	Carbon/SSIC/TC
6	O型圈/O-Ring	EPR/Viton®/Aflas®/Kalrez®	21	O型圈/O-Ring	EPR/Viton®/Aflas®/Kalrez®
7	导流环Deflector	316SS不锈钢/Stainless Steel	22	定位环/Clamp Ring	316SS 不锈钢/Stainless Steel
8	副压盖/Gland Insert	316SS不锈钢/Stainless Steel	23	卡簧/Circlip	316SS 不锈钢/Stainless Steel
9	O型圈/O-Ring	EPR/Viton®/Aflas®/Kalrez®	24	弹簧/Spring	Alloy 276
10	传动环/Drive Ring	316SS不锈钢/Stainless Steel	25	驱动螺钉/Drive Screw	316SS 不锈钢/Stainless Steel
11	弹簧座/SpringPlate	316SS不锈钢/Stainless Steel	26	垫片/Gasket	非石棉/AF1
12	压盖/Gland	316SS不锈钢/Stainless Steel	27	定位块/Setting Clip	铜/Brass
13	卡簧/Snap Ring	316SS不锈钢/Stainless Steel	28	定位块螺钉/Clip Screw	316SS 不锈钢/Stainless Stee
14	弹簧症/Spring Plate	316SS不锈钢/Stainless Steel	29	卡簧/Circlip	316SS不锈钢/Stainless Stee
15	销钉/Pin	316SS不锈钢/Stainless Steel	30	弹簧/Spring	Alloy 276

GDM-尺寸信息(mm)

ØA	ØB	С	ØD	ØDm	E	F	н
25	105	66.5	42.0	55.0	38.9	54.2	14
28	105	66.5	45.5	60.0	38.9	54.2	14
30	105	66.5	47.0	60.0	38.9	54.2	14
32	105	66.5	50.0	63.0	38.9	54.2	14
33	105	66.5	50.0	63.0	38.9	54.2	14
35	120	68.5	52.0	65.0	38.9	54.2	14
38	135	80	55.0	75.5	40.1	54.2	15
40	135	80	57.0	75.5	40.1	54.2	15
43	135	80	60.0	75.5	40.1	54.2	15
45	139	84.5	62.0	80.0	40.1	54.2	14
48	139	84.5	65.0	80.0	40.1	54.2	14
50	150	87.5	68.0	83.0	40.1	54.2	17.5
53	150	97	72.0	93.0	40.1	54.2	17.5
55	150	97	72.0	93.0	40.1	54.2	17.5
60	165	102	77.9	98.5	40.1	54.2	17.5
63	171	108	81.0	104.5	40.1	54.2	17.5
65	171	108	84.2	104.5	40.1	54.2	17.5
70	180	112	87.5	107.0	40.1	54.2	17.5

GDM-尺寸信息 (Inches)

ØA	ØB	С	ØD	ØDm	E	F	н
1.000	4.134	2.618	1.654	2.165	2.106	0.393	0.551
1.125	4.134	2.618	1.791	2.362	2.106	0.393	0.551
1.250	4.134	2.618	1.968	2.480	2.106	0.393	0.551
1.375	4.725	2.697	2.047	2.559	2.106	0.393	0.551
1.500	5.315	3.150	2.165	2.972	2.106	0.393	0.591
1.625	5.315	3.150	2.362	2.972	2.106	0.393	0.591
1.750	5.475	3.326	2.441	3.150	2.106	0.393	0.551
1.875	5.475	3.326	2.559	3.150	2.106	0.393	0.551
2.000	5.906	3.450	2.677	3.268	2.106	0.393	0.689
2.125	5.906	3.819	2.835	3.661	2.106	0.393	0.689
2.250	6.500	3.327	2.937	3.878	2.106	0.393	0.689
2.375	6.500	4.015	3.067	3.878	2.106	0.393	0.689
2.500	6.725	4.251	3.189	4.114	2.106	0.393	0.689
2.625	6.725	4.251	3.315	4.114	2.106	0.393	0.689
2.750	7.100	4.409	3.445	4.213	2.106	0.393	0.689











/SGARIAGROUP





۲